

COAL Overview

Northwest RAC

May 10, 2012
Matt McColm
Coal Program Lead

Colorado BLM Coal Program





COAL BENEFITS

- The US has 25% of the world's coal reserves.
- Over the last decade, 49% the Nation's electricity was generated by coal, in 2030 that will increase to 53%.
- 1.5 million people are employed due to coal (directly and indirectly). In coal producing areas the average miner's wages are \$79,910 compared to \$16,246 for average service industry salaries.
- Coal byproducts (methanol and ethylene) are used in making plastics, tar, synthetic fibers, fertilizers, and medicines.
- You can not make steel without coal.

Coal Program Statistics

Over the Last Decade (FY 2002-2011)

- 49% of the Nation's electricity was derived from Coal
- 40% of the Nation's Coal was Produced from BLM
- BLM-managed lands produced 4.6 billion tons of coal
- BLM held 44 Coal Sales
- BLM generated \$9.0 billion in bonus bids and royalty payments
- BLM administers 306 Coal leases (FY11)

COAL ROYALTY PAYMENTS FY 2002-2011: \$5.67 BILLION

Year	Federal Coal Sales / Prod & Funds Reported To ONRR				
	No. of Leases	Federal Tons	Royalty	Gross Value	
2002	312	473,766,828	\$434,365,320	\$3,874,505,113	
2003	308	422,326,865	\$407,692,879	\$3,673,528,331	
2004	301	511,330,873	\$417,578,467	\$3,916,962,643	
2005	295	466,949,162	\$457,494,476	\$4,426,536,111	
2006	293	429,370,207	\$508,130,980	\$4,648,597,905	
2007	298	439,985,972	\$561,549,252	\$5,167,947,075	
2008	300	480,254,684	\$673,981,246	\$6,109,987,638	
2009	299	464,053,787	\$693,890,508	\$6,286,373,318	
2010	298	454,786,120	\$742,693,852	\$6,696,848,110	
2011	306	451,352,837	\$774,117,051	\$6,968,480,607	
Total		4,594,177,335	\$5,671,494,029	\$51,769,766,852	
Av./Year	301	459,417,733	\$567,149,403	\$5,176,976,685	

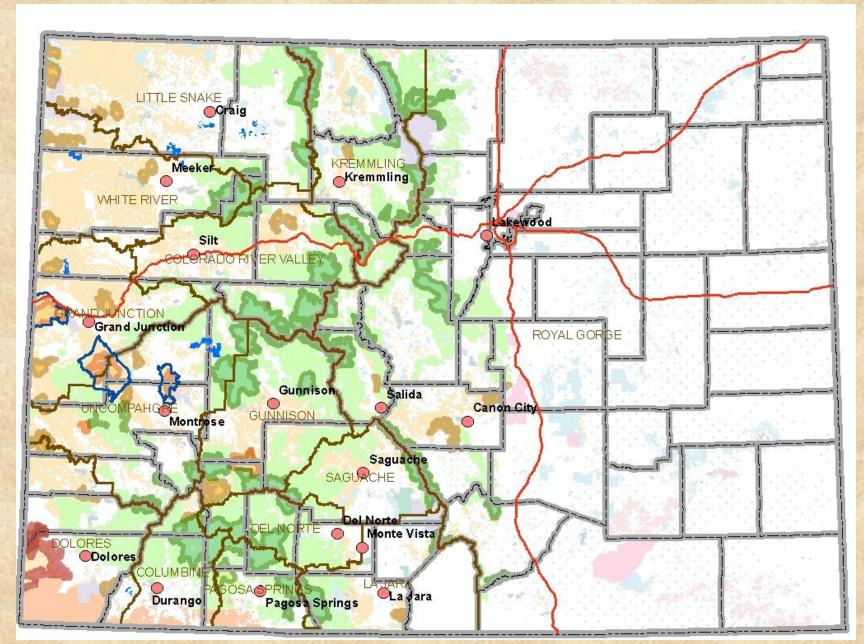
COAL SALE BONUSES

FY 2002-2011: \$3.355 BILLION BONUS BIDS ACCEPTED

4.43 BILLION TONS LEASED

Year	Federal Coal Lease Sales						
	No. Sales	No. of Acres Leased	Tons Leased	Bonus Bid	Bonus Bid \$/Ton		
2002	4	8,436	566,391,000	\$391,411,552	\$0.691		
2003	2	920	7,930,000	\$6,565,800	\$0.828		
2004	8	16,857	1,060,482,000	\$893,901,596	\$0.843		
2005	9	18,006	1,042,625,000	\$814,207,234	\$0.779		
2006	5	7,942	113,317,335	\$3,526,650	\$0.031		
2007	5	5,641	227,900,000	\$39,021,420	\$0.171		
2008	3	13,132	591,700,000	\$456,650,513	\$0.772		
2009	3	1,066	56,618,000	\$48,650,024	\$0.859		
2010	1	160	3,000,000	\$16,000	\$0.005		
2011	4	7,441	758,549,800	\$701,100,191	\$0.924		
Total	44	79,601	4,431,513,135	\$3,355,050,980	\$0.757		
Av./Year	4	7,960	443,151,314	\$335,505,098	\$0.757		

Coal Lease Locations



Colorado Coal Program

- FY11 budget \$870,000
- FY12 budget initially cut \$523,000, then \$275,000 restored = \$622,000
- 3 Mining Engineers UFO, LSFO, WRFO
- 5 Geologists RGFO, LSFO, GJFO, UFO, TRFO

Colorado 2011

- 50 coal leases (the oldest Colorado lease was issued in 1923)
- 6 pending applications for new coal leases
- 7 pending lease modifications
- 3 exploration licenses
- 2 pending exploration licenses

Colorado Coal - 2011

- Total* production = 27 million tons (*Federal, State, and private)
- Federal production = 19.5 million tons
 - \$59 million royalty on \$884 million sales value
 - ½ of Federal royalty is returned to State of Colorado
- 11 mines (9 have Federal leases)
 - 5 underground longwall, 2 to 7.7 million tpy
 - 3 underground room & pillar, .1 to .6 million tpy
 - 3 surface, .3 to 2.4 million tpy

Coal Mines

Uncompange Field Office

Mountain Coal Co4.9 mill tpy

- Bowie 1.2 mill tpy

Oxbow5.7 mill tpy

Grand Junction Field Office

McClane Canyon inactive

Tres Rios Field Office

National King Coal500 K tpy

Coal Mines cont.

Little Snake Field Office

```
- Trapper 2.1 mill tpy
```

- Sage Creek (LBA)
- White River Field Office
 - Deserado2.2 mill tpy
- Royal Gorge Field Office
 - New Elk (LBA).1 mill tpy ↑

COAL LEASING PROCESS

Exploration

- Exploration Plan
- Exploration License

Leasing

- Lease application
- Environmental Analysis
- Appraisal (Fair Market Value)
- Publication and Competitive Sale
- New Coal Lease Issued

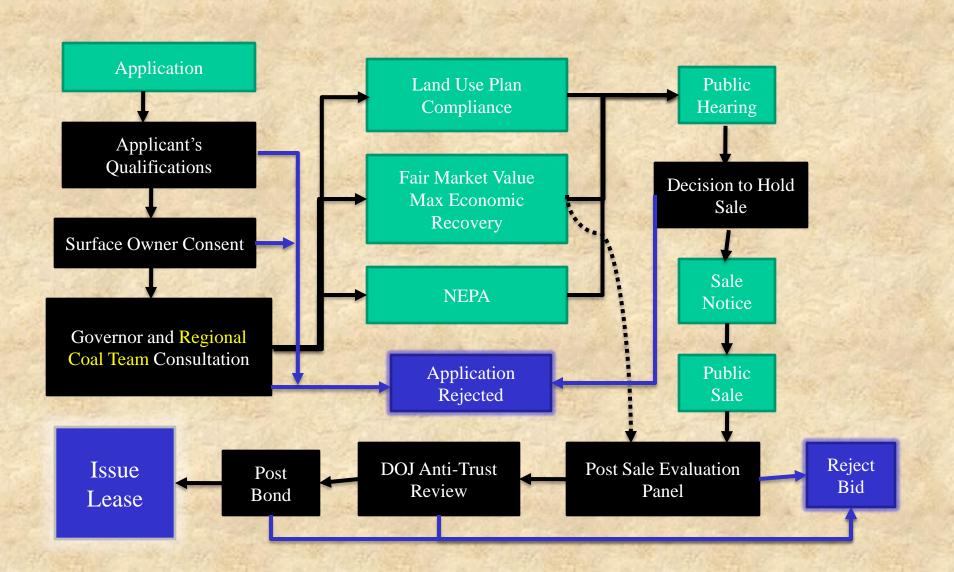
Requirements

- Environmental Analysis
- Bonding
- Payments
- Fair Market Value
- Diligence
- Max Economic Recovery

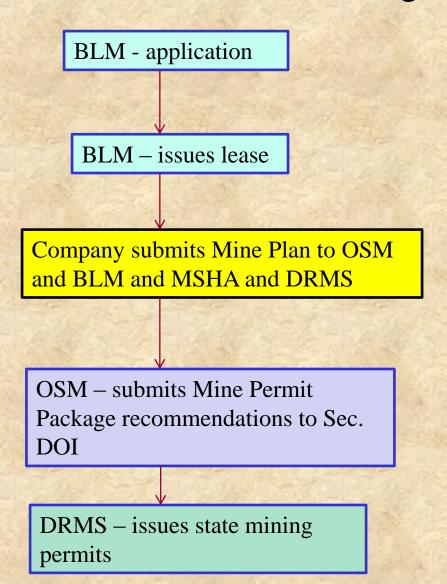


Federal Coal Leasing Process

Black boxes indicate decision point with potential appeal rights



Basic Leasing Process for Coal



Office of Natural Resources Revenue collects rents, royalties, bonus payments

BLM, OSM, DRMS – review all proposed modifications

COAL LEASING PROCESSES

Exploration

Exploration Plan and License

Leasing


- •Lease Application
- •Analysis: Environmental, Geological, Mining, and Fair Market Value
- •Notice of a Competitive Sale
- •Lease Processed/Issued

General Requirements

- •Mine Plan/Permit Approval
- •Bonding
- •FMV (rental, royalty, bonus) payments
- •Diligent development







Train Loadout B-Seam Portals BOWIE NO. 2 MINE. D-Seam Portals







